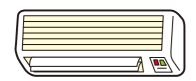
Items Not Collected by the City Government

Air conditioners



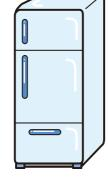




Refrigerators / **Freezers**

Computers





Washing machines / **Clothes dryers**





List of Contacts for Inquiries

About the types of waste and how to put them out

(Please contact your nearest Collection Office or the Household Waste Reduction Section)

Aoba Ward	Aoba Collection Office	☎022-277-5300
Miyagino Ward	Miyagino Collection Office	☎022-236-5300
Wakabayashi Ward	Wakabayashi Collection Office	☎022-289-2051
Taihaku Ward	Taihaku Collection Office	☎022-248-5300
Izumi Ward	Izumi Collection Office	☎022-773-5300
Environmental Bureau	Household Waste Reduction Section	☎022-214-8227
Application for collection of bulky waste (Bulky Waste Reception Center)		☎ 022-716-5301

Please call the Sendai City General Call Center "Mori-no-miyako Teach Me Helpline" if you have questions about matters such as procedures at the city hall or ward offices.

2022-398-4894

- Available support languages : Japanese, English, Chinese, Korean, Vietnamese, and Nepali
- Operation Hours: Weekdays 8:00 20:00 Weekends, National holidays, and New Year holidays (Dec. 29 to Jan. 3) 8:00 - 17:00 (Available Daily)

lf you do not speak Japanese and need language support, please call the Sendai Multicultural Center's Interpretation Support Hotline. 2022-224-1919

Sendai Waste Disposal Rules

Summary Leaflet

For Details of the rules

Guide for sorting recyclables and waste Sendai Q Search










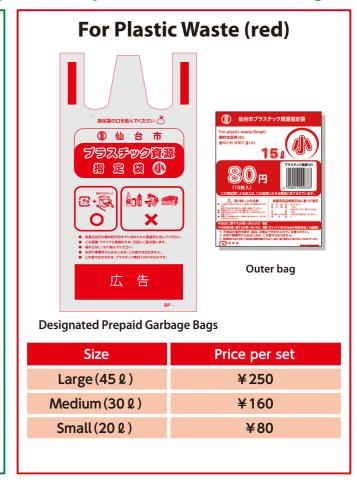
A video on waste disposal rules is posted online.

Designated Prepaid Garbage Bags

Designated prepaid garbage bags must be used when disposing of household waste and Plastic Waste. Please note that plastic shopping bags from convenience stores and supermarkets cannot be used.

Types of designated prepaid garbage bags and their prices (sold as a set of 10 bags)





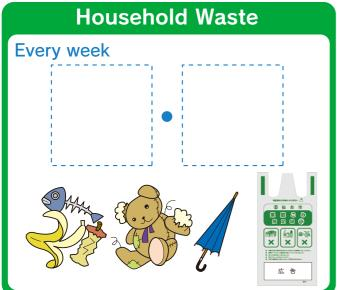
Where to buy designated prepaid garbage bags

Supermarkets, convenience stores, drug stores, home improvement centers, etc. in Sendai City and surrounding suburbs

仙台市環境局 Environmental Bureau, City of Sendai

Put out waste by 8:30 on the morning of the collection day.

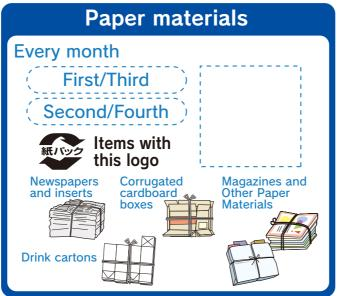
Every week



- Remove as much water from kitchen waste as possible. Wrap fragments of glass, porcelain (tea cups, bowls)
- Empty the contents and rinse any dirty surfaces. and knives in thick paper when you dispose of them.



- Rinse the inside of cans and PET bottles.
- Use up the contents before putting out aerosol spray cans.
- •Put out items quietly as not to make a lot of noise.
- Put items in the yellow boxes provided at your waste collection point.



Plastic Waste

• Put paper materials in paper bags or tie them up with string so they do not get blown away by the wind.

Dispose of waste at designated collection points.

- •Waste collection points are not dumping sites.
- Please follow the rules of waste collection points.
- If you do not know the location of your collection point, please ask your real estate agent.





Bulky Waste Guide

What is bulky waste?

Items measuring approximately 30cm or longer at the longest point



Weight An item weighing up to 100kg

You cannot put out items that are not collected by the City Government.

*When you want to get rid of waste in a large quantity, you can apply for collection as extra waste. It is also possible to bring waste in yourself to a Sendai City waste disposal facility.

How to dispose of bulky waste

Please dispose of waste after you have applied for pickup. Waste will not be collected until you apply.

Pickup dates are set. Waste cannot be collected immediately after an application is submitted. Please apply for pickup ahead of time.

1. Apply to the Bulky Waste Reception Center for pickup

How to apply by phone (Japanese only) ☎022-716-5301



Please tell the operator the details of the bulky waste you want to dispose of. The operator will provide information about a pickup date, fee payment, your application number, and preparation required for pickup.



Monday to Friday, 9:00-17:00

- * Applications are also accepted on holidays.
- * The reception center is closed on Saturdays, Sundays, and between December 29th and January 3rd.

How to apply online (Japanese only)

http://www.city.sendai.jp/

Information about points to be aware of, pickup date, fee payment, and preparation required for pickup can be found on the website. Please be sure to read this information carefully before applying (waste may not be collected if there are errors during this process.)

2. Pay the fee

Please purchase a "Bulky Waste Disposal Fee Prepaid Label" (sticker) at stores that display a sign as shown on the right, such as a convenience store, for the amount you were told when you applied for pickup.



The "Bulky Waste Disposal Fee Prepaid Label" cannot be refunded or reissued.

3. Put out bulky waste for pickup

Please write your application number on the "Bulky Waste Disposal Fee Prepaid Label" and stick it on the bulky waste

Please put your bulky waste out by 8:30 on the morning of the pickup day. Please place the bulky waste at the appointed place you were told when you applied for pickup (for example, outside your house.)

Be sure to remove dry batteries from the waste and empty kerosene from containers.

Bulky waste will not be collected if a "Bulky Waste Disposal Fee Prepaid Label" (sticker) is not stuck on.

Even if a sticker is stuck on, bulky waste will not be collected unless your application number is written on it.

Please call the Sendai City General Call Center "Mori-no-miyako Teach Me Helpline" if you have questions about matters such as procedures at the city hall or ward offices.

27022-398-4894

- Available support languages : Japanese, English, Chinese, Korean, Vietnamese, and Nepali
- Operation Hours: Weekdays 8:00 20:00 Weekends, National holidays, and New Year holidays (Dec. 29 to Jan. 3) 8:00 - 17:00 (Available Daily)

lf you do not speak Japanese and need language support, please call the Sendai Multicultural Center's Interpretation Support Hotline. 🎏022-224-1919